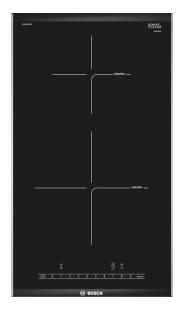


### Serie | 6, Domino induction hob, 30 cm PIB375FB1E











#### **Optional accessories**

HEZ390042 : Set of 3 pots and 1 pan HEZ394301 : Connecting strip

# The Induction hob: Faster than gas and ceramic hobs, induction is easier to clean and more energy efficient.

- **DirectSelect:** Direct, simple selection of the desired cooking zone, power and additional functions.
- Induction: Fast, precise cooking, easy cleaning and low energy consumption.
- **ComfortProfil:** Elegant, appealing design with bevelled front and metal strips on the side.
- PowerBoost: Up to 50% more power for faster heating.
- Timer with switch-off function: Turns off the assigned cooking zone after the set time.

#### **Technical Data**

Product name/family: Vario/Domino cooking zone cera
Built-in / Free-standing: CONSTR\_TYPE.Built-in
Energy input: Electric

Total number of positions that can be used at the same time: 2

Required niche size for installation (HxWxD):

51 x 270 x 490-500

Width of the product (mm) : 306 Dimensions of the product (mm) :  $51 \times 306 \times 527$ 

Dimensions of the packed product (HxWxD) (mm):

110 x 370 x 573

6.858 Net weight (kg): Gross weight (kg): 7.0 Residual heat indicator: Separate Location of control panel: Hob front Basic surface material: Ceramic Color of surface: Alu, brushed, Black Color of frame: Alu, brushed Approval certificates: AENOR, CE Length of electrical supply cord (cm): 110 4242002848631 EAN code: Electrical connection rating (W): 3700 Voltage (V): 220-240 Frequency (Hz): 50; 60





### Serie | 6, Domino induction hob, 30 cm PIB375FB1E

## The Induction hob: Faster than gas and ceramic hobs, induction is easier to clean and more energy efficient.

#### Design

- Profile trim (front facette with side trim)

#### **Special features**

- 2 induction cooking zones
- DirectSelect touch control
- Digital display
- Variable 17-stage power settings for each zone
- Timer for all zones Timer - shows how long the cooktop is in use Count up timer per cooktop
- HighSpeed ceramic glass
- Automatic pan recognition sensor
   Power management options for 16A, 13A or 10A connection
   Automatic safety shut off
   Control panel lock
- QuickStart function
- ReStart function
- Energy consumption display
- Cable included
- Connection cable (1.1 M)
- Connected load: 3.7 kW

#### Power and size:

- Cooking Zones: 1 x Ø 145 mm, 1.4 KW (max. Power levels 2.2 KW) Induction; 1 x Ø 210 mm, 2.2 KW (max. Power levels 3.7 KW) Induction
- Min. worktop thickness: 30 mm

#### **Safety Features**

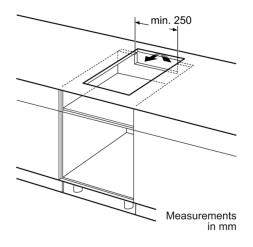
- 2 stage residual heat indicator for each zone
- Main on/off switch

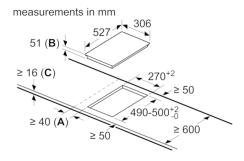
#### Quickness:

- PowerBoost function for all zones

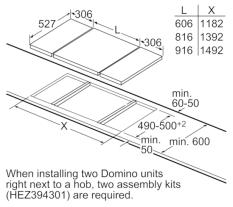


#### Serie | 6, Domino induction hob, 30 cm PIB375FB1E

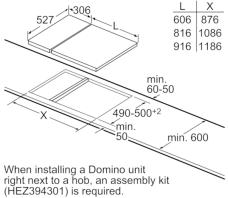




- A: Minimum distance from the hob cut-out to the wall.
- B: Recessed depth
- C: With fitted oven underneath min. 30, possibly more; see space requirements for the oven.



Measurements in mm



Measurements in mm

306

396

min. 600

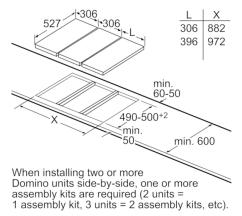
min. 60-50

490-500+2

≦min. 50

576

666

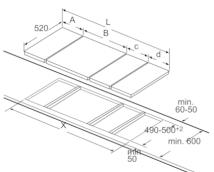


Domino units side-by-side, one or more assembly kits are required (2 units =



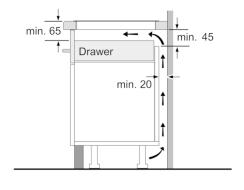
## Serie | 6, Domino induction hob, 30 cm PIB375FB1E

Picture for the table Domino combination possibilities with corresponding devices and cutout dimensions

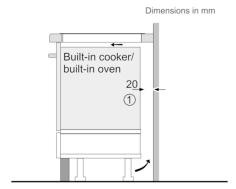


If two or more elements are installed right next to one another, one or several installation kits are required (2 elements 1 installation kit, 3 elements 2 installation kits, etc.).

Cutout dimension (X) depending on the combination see table:



Measurements in mm



1) Ventilation gap must be present.

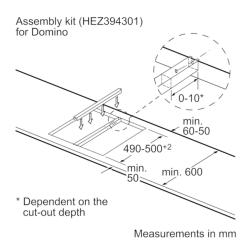
Measurements in mm

measurements in mm Domino combination options with corresponding appliance and cut-out dimensions

Width category: Appliance width:

	Α	В	С	D	L	Х
2x30	306	306	-	-	612	576
1x30, 1x40	306	396	-	-	702	666
1x30, 1x60	306	606	-	-	912	876
1x30, 1x70*	306	710	-	-	1016	980
1x30, 1x80	306	816	-	-	1122	1086
1x30, 1x90	306	916	-	-	1222	1186
2x40	396	396	-	-	792	756
1x40, 1x60	396	606	-	-	1002	966
1x40, 1x70*	396	710	-	-	1106	1070
1x40, 1x80	396	816	-	-	1212	1176
1x40, 1x90	396	916	-	-	1312	1276
3x30	306	306	306	-	918	882
2x30, 1x40	306	306	396	-	1008	
2x30, 1x60	306	306	606	-	1218	
2x30, 1x70*	306	306	710	-	1322	1286
2x30, 1x80	306	306		-	1428	
2x30, 1x90	306	306	916	-	1528	1492
1x30, 2x40	306	396	396	-	1098	
1x30, 1x40, 1x60	306	396	606	-	1308	1272
1x30, 1x40, 1x70*	306	396		-	1412	1376
1x30, 1x40, 1x80	306	396	816	-	1518	1482
1x30, 1x40, 1x90	306	396	916	-	1618	1582
2x40, 1x60	396	396	606	-	1398	1362
4x30	306	306	306	306	1224	1188
3x30, 1x40	306	306	306	396	1314	1278
1x30, 1x75	306	750	-	-	1056	1020
1x40, 1x75	396	750	-	-	1146	1110
2x30, 1x75	306	306	750	-	1362	1326
1x30, 1x40, 1x75	306	396	750	-	1452	1416

\* Not possible with 70 cm induction hob



4/4