

Serie | 8, Built-in compact oven with microwave function, Black CMG656BB6B





Included accessories

1 x combination grid 1 x universal pan

Optional accessories

HEZ531010 : Baking tray, non-stick ceramic coated HEZ625071 : Grill tray, anthracite enamelled HEZ631070 : Baking tray, anthracite enamelled

HEZ636000 : Glass pan HEZ660060 : Strip HEZ6NCF0 : Cookbook

 $\ensuremath{\mathsf{HEZ915003}}$: Glass roasting dish, 5,4 L

The compact oven with microwave function: enables you to achieve perfect baking and roasting results very quickly.

- The compact oven with microwave function: enables you to achieve perfect baking and roasting results very quickly.
- **BoschAssist:** automatic setting of the optimal type of heat, temperature and time for countless dishes.
- TFT touchscreen control: easy-to-use thanks to the control ring with full text and images.
- EcoClean Direct: almost no cleaning is necessary thanks to a special coating of the rear- and side wall and the roof that cleans itself and has a regeneration programme.
- Home Connect: home appliances with smart connectivity for an easier everyday life.

Technical Data

Type of micro-wave oven: MW-Combi Electronic Type of control: Color / Material Front : Black Dimensions of the product (mm): 455 x 594 x 548 237.0 x 480 x 392.0 Cavity dimensions (mm): Length of electrical supply cord (cm): 150 Net weight (kg): 35.927 Gross weight (kg): 38.0 EAN code: 4242002932521 Maximum micro-wave power (W): 900 Connection rating (W): 3600 Current (A): 16 Voltage (V): 220-240 Frequency (Hz): 60; 50 Plug type: no plug





Serie | 8, Built-in compact oven with microwave function, Black CMG656BB6B

The compact oven with microwave function: enables you to achieve perfect baking and roasting results very quickly.

Design

- 3x 2,5"-TFT colour and graphics display with direct touch
- Drop down door, SoftClose, SoftOpen
- Stainless steel control wheel
- Straight bar handle
- Cavity inner surface: Enamel anthracite

Features

- Home Connect ready
- Digital temperature display with proposal Actual temperature display Heating-up indicator Sabbath setting
- Control panel lock
 Automatic safety switch off
 Residual heat indicator
 Start button
 Door contact switch
- Microwave inverter technology
- Intelligent microwave inverter technology: For optimised results maximum output power will be regulated to 600 W when used in longer operation for gentler cooking.
- BoschAssist
- Electronic clock timer
- Main on/off switch
- LED light
- Light on/off when oven door opened/closed
- 3 shelf positions
- Integral cooling fan

Cleaning

- EcoClean Direct : back panel, ceiling, side liners
- EcoClean Direct programme
- Microwave top door

Programmes/functions

- Compact oven with microwave with 12 heating methods: 4D Hotair, Hotair Gentle, conventional top and bottom heat, conventional heat Gentle, Hotair grilling, full width

- variable grill, half width grill, pizza function, bottom heat, low temperature cooking, plate warming, keep warm
- Additional heating methods with microwave: Microwave, Combi microwave variable
- Additional heating methods with steam:
- Max. Power: 900 W; 5 Microwave power settings (90 W,180 W,360 W,600 W,900 W)
- Microwave may be used separately or in combination
- Grill and microwave power levels 90 W, 180 W, 360 W combinable
- Fast pre-heating function

Standard accessories

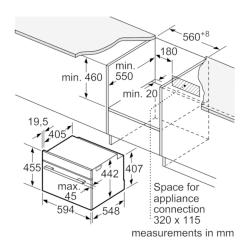
- 1 x combination grid, 1 x universal pan

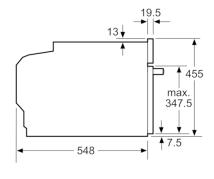
Performance/technical information

- Cavity volume: 45 l
- Stirrer fan distribution
- Microwave inverter technology
- Length of mains cable: 150 cm
- Total connected load electric: 3.6 KW
- Nominal voltage: 220 240 V
- Appliance dimension (hxwxd): 455 mm x 594 mm x 548 mm
- Niche dimension (hxwxd): 450 mm 455 mm x 560 mm 568 mm x 550 mm
- Please refer to the dimensions provided in the installation manual



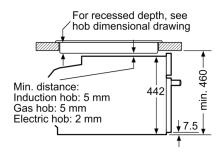
Serie | 8, Built-in compact oven with microwave function, Black CMG656BB6B





measurements in mm

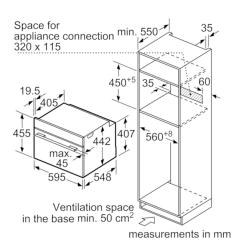
Installation with a hob.



measurements in mm

If the compact appliance will be installed underneath a hob, the following worktop thicknesses (including substructure if necessary) must be taken into account.

Hob type	min. worktop thickness	
	fitted	flush
Induction hob	42 mm	43 mm
Full surface Induction hob	52 mm	53 mm
Gas hob	32 mm	43 mm
Electric hob	32 mm	35 mm



3/3